

# **Guidance for using the Portal to submit an Early help Assessment**

### Register for a login:

Use the following link to access the portal – preferably via Chrome. https://herefordshireconnect.herefordshire.gov.uk/s4s/

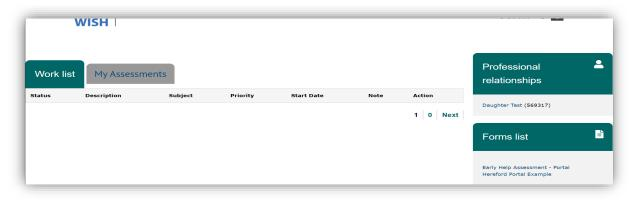
Select the 'login to your account' link in the top right of the screen then select the option to 'create your account' on the right. Complete the form then select 'create account' (bottom right of your screen).

Once your login has been set up, a notification will be sent to the email address added to the form (this is usually received the same day you make the request).

From the above link select the 'Sign in' link. Your username will be the email address you have registered and the password will be as you specified within the sign up process.

Then you will need to send an email to <a href="mosaicportal@hoopleltd.co.uk">mosaicportal@hoopleltd.co.uk</a> without this step your portal EHA will be stuck in the portal!

You should see the following screen (it can take a minute to fully load):



#### FAQ - Guidance for users

#### I'm unable to login to the portal

If you have not received a verification email/your account is locked/your login isn't accepted by the portal please contact: Mosaic Portal mosaicportal@hoopleltd.co.uk

Include in your email that you are trying to access the Early Help Portal and the email address you are using as your login name.

#### l've lost my form

The portal form will time out after 20minutes of inactivity and you will be unable to save or submit your work. Please therefore ensure that you save regularly. Any saved forms will be accessible in the future via the My Assessments tab within the portal. If the form isn't visible here please refresh the page. Please delete any forms no longer required.

#### I've submitted a form but heard no response

For updates regarding EHA's you have submitted please contact: earlyhelp@herefordshire.gov.uk

#### The form lags/is slow to load

Access the Portal via Edge or Chrome — you will often experience more issues when using other browsers such as Explorer. You should also ensure you have a reliable internet connection and speeds. If you are still having issues with connecting or loading the page there could be an issue our end — please report to: <a href="mailto:mosaicportal@hoopleltd.co.uk">mosaicportal@hoopleltd.co.uk</a>

On the right of the screen you'll see a Forms List – this allows you to submit information directly into the Mosaic system. You'll also see Professional Relationships – this will initially be empty. If you wish to be linked to your caseload please make a request via your locality EH Coordinator. We can only link you to cases to which you are the child's key worker.

Linking you to a child will allow you to see basic details such as address, contact details and involved workers.

Version number 13

Herefordshire Council
Page 1 16/04/2024

A linked login will expire if unused for 90 days. You may to repeat the log-in procedure

# **Submitting an Assessment:**

You do not need to be linked to a child already before submitting an assessment.

1. From the Forms List select – Early Help Assessment (SF) – Portal

# Right Help Right Time

The Right Help, Right Time Levels of Need framework has been developed to support practitioners at all levels working in statutory, public, voluntary and independent sectors in Herefordshire. If you are unsure whether an Early Help Assessment is appropriate, you can check here: Right Help, Right Time Level of Need Framework before completing this form.

Contact MASH (01432) 260800 if the child is a child in need or at risk of significant harm

- 2. This page reminds you to consult the RHRT to ensure you are submitting a level 3 EHA and to consider if it meets level 4 and should be a referral to MASH or a level 2 that could be covered by universal services. **Proceed to early help assessment.**
- Complete the assessment type and contact information about the family.
   Add each family member, to add more than one family member use the plus icon

Save your assessment regularly – at the bottom of each page you will see a 'save' button. The page can timeout and if you have not saved you risk losing the information you have input.

If you wish to save and return to your assessment at a later stage it can be accessed via the My Assessments tab on your dashboard screen:



# Practical guidance for completing an early help assessment- https://herefordshireconnect.herefordshire.gov.uk/s4s/

Early Help Assessment - Portal

THIS PAGE WILL TIMEOUT AFTER 20 MNUTES PLEASE HIT THE SAVE BUTTON REGULARLY



Right Family Background Child I Help details History Development Right and Time consent

Parenting Family and Child Analysis Support
t Environment and and Plan
Parents Direct (please
Views Work complete
with
family)

Area	
•	
Assessment type	
→ Second to the type	
Assessment Date *	
Family name	
anny name	
	Max 1000 characters, remaining 1000
Main Address	
	Max 1000 characters, remaining 1000
Main talanhana mumbar	
Main telephone number	
	Max 1000 characters. remaining 1000
Email	
Lindii	
	Max 1000 characters, remaining 1000

Page 2. Please complete the required fields – select assessment type.

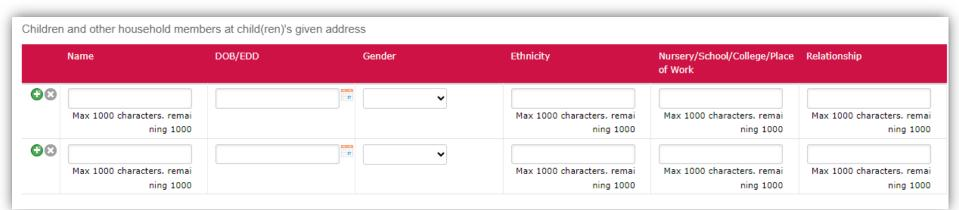
Page 2 contd. Please list <u>all</u> the family members. Use drop down selection for gender, ethnicity and relationship. Click 'Save' and 'Next' when you have finished.

## The field below will allow you to add an additional address if you select 'Yes'.

Do the children split their time across more than one family home?	- 1
○ Yes	
○ No	

Please note this form is likely to time out after 20 minutes. <u>It is advisable to save as you go along!</u>

## Add each family member, to add more than one family member use the plus icon 😔



### Page 2. DISCUSS THE CONTENT OF THIS ASSESSMENT WITH THE FAMILY AND OBTAIN THEIR CONSENT.

Please complete the name of the person who explained to the family that the form will be shared with other professionals and stored on Herefordshire Council's data base. YOU will be responsible for any GDPR breaches should you submit this information without the family knowing what you have written.

The family's consent must be explicit.

Click next or save

# Enter the name of the practitioner who explained data protection and information sharing to the parent/guardian

\*This is YOUR NAME

• You are responsible for ensuring GDPR is not breached!

# Enter the name of the parent/guardian who has given consent to data protection and information sharing \*

# **THIS IS PARENT'S NAME**

# This part requires extensive information to be recorded regarding the family.

*Tip*: type information on a 'Word' document and cut and paste into boxes to avoid losing your work! Please note this form is likely to time out after 20 minutes. It is advisable to save as you go along!

Background history (Consider any prior Early Help or Social Care history)

Complete details of any previous social care history or early help.
Include what led to this assessment being completed

Max 2000 characters. remaining 2000

#### **Next Sections:**

- 1. Background
- 2. Child Development
- 3. Family and environment
- 4. Parenting
- 5. Strengths and Worries
- 6. Family Voice

Please complete the required fields with as much information as possible. Hover over the question mark to get prompts. Consider:

- What is working well for this family?
- What are you worried about?
- What are the family worried about?

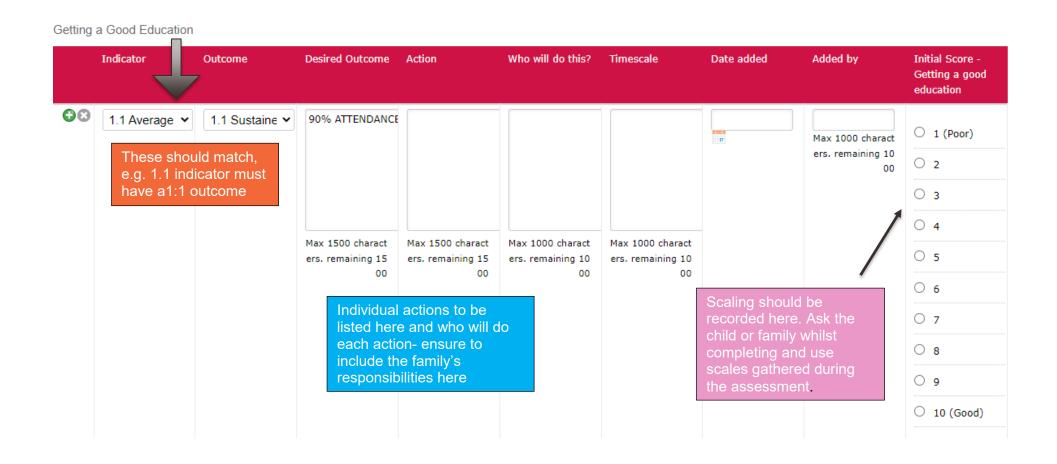
Please use simple language and refrain from using acronyms that families may not understand.

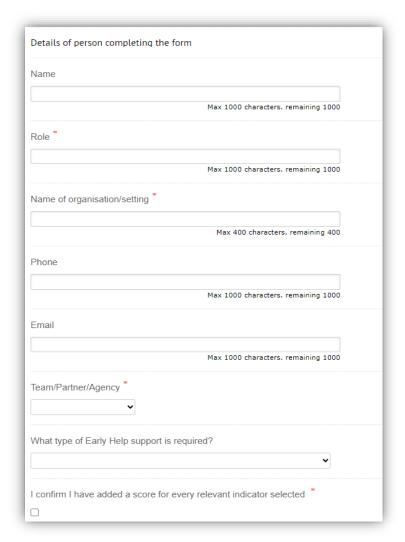




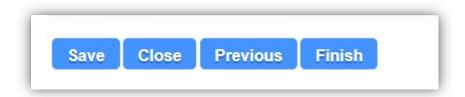
Improved Mental and Physical Health Promoting Recovery and Reducing Harm from Substance Use Improved Family Relationships Children Safe from Abuse and Exploitation Crime Prevention and Tackling Crime Safe from Domestic Abuse Secure Housing Financial Stability	Promoting Recovery and Reducing Harm from Substance Use Improved Family Relationships Children Safe from Abuse and Exploitation Crime Prevention and Tackling Crime Safe from Domestic Abuse Secure Housing	down rows in the		
---	---	------------------	--	--

Please note this form is likely to time out after 20 minutes. It is advisable to save as you go along!





Is child exploitation a concern? *	
○ Yes	
O No	
Is neglect a concern? *	
○ Yes	
O No	
Have any other assessments been completed with the family?	Please complete details of the lead practitioner <b>if that is not you.</b> Select 'NO' to open up a field to input the person's details. Click save or Click Finish to submit
Details of Lead Practitioner involved in Early Help Assessment	the form.
Is the lead practitioner involved the same person that completed form?	



Once you click 'finish' a summary page will be displayed with your full assessment and you will see the option to print then or you can click Ctrl + P to print the page.

Please note this form is likely to time out after 20 minutes. It is advisable to save as you go along!